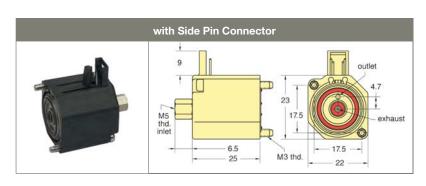
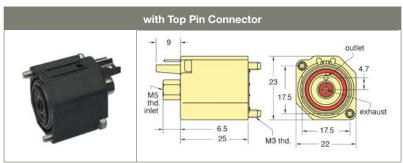
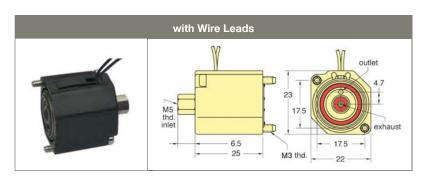
Fully-Ported 3/2 Electronic Poppet Valves



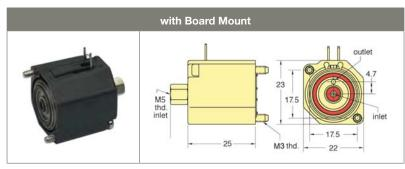
Part No.	Description
M-ESO-3S	3/2-12 or 24 VDC



Part No.	Description
M-ESO-3T	3/2-12 or 24 VDC



Part No.	Description
M-ESO-3W	3/2-12 or 24 VDC



Part No.	Description
M-ESO-3B	3/2-12 or 24 VDC

Pressure Range	Air Flow	Ports
700 mm Hg to 7 bar	17 l/min. @ 7 bar	Exhaust and outlet through manifold; 3/2 supply (M5) through top of valve
700 mm Hg to 3.5 bar	15 l/min. @ 3.5 bar	
700 mm Hg to 1.8 bar	13 l/min. @ 1.8 bar	